

Driver intrack series tracklight Ultra thin design



Commercial lighting Expert

Your reliable Commercial Lighitng Solution from China

ELVAN

Features:

Materials: 6063 brushed Aluminum alloy
--

Size:	D90xH80mm	
Finish:	White RAL9016	

Black RAL9003

LED brand: Citizen COB LED

LED lumen: 140-150lm/W @CRI80

Lamp efficiency: 100-120lm/W

Color:&CRI:	2700K	80+,90+,97+
	3000k	80+,90+,97+
	3500K	80+,90+
	4000k	80+,90+,99+
	5000K	80+,90+

Track adapter: Powergear intrack 1/3 phase		On/Off, DALI
	Powergear + TCI intrack 1/3 phase	On/Off, DALI
	Global intrack 3 phase	On/Off, DALI
	Philips intrack 3 phase	On/Off

Voltage: AC200-240V

Power Factor: >0.90

Wattage: 15W(350mA),20W(500mA), 25W(600mA)

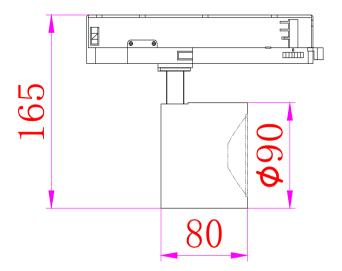
Adjustable: Continual 350°

Vertical 90°

```
Beam angle: 15/24/38/60°
```

```
Warranty: 5-10 years
```


Drawing @ size





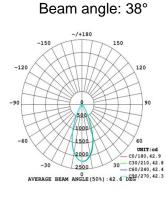
Light Distribution

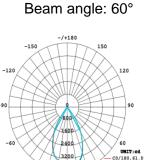
Beam angle: 18°



-/+180 -15 150 30 - C60/240, 31 - C60/240, 31

Beam angle: 28°








4000


AVERAGE BEAM ANGLE (50%) : 60.4 DEG

Distance curve





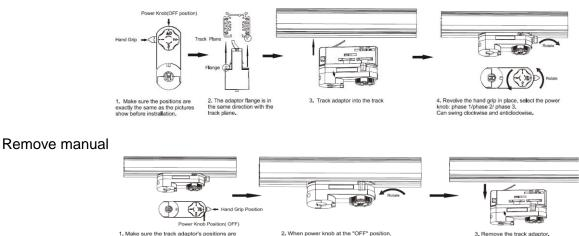




Package:

. aonagoi			
Model	XH-TL-15W-O	XH-TL-20W-O	XH-TL-25W-O
Quantity:			
Inner box size:			
Carton size:			
Gross Weight:			

Installation manual



1. Make sure the track adaptor's positions are the same as the picture shows before removing 2. When power knob at the "OFF" position, rotate the hand grip at 90 degree.

XH-TL-20W-O The technical data represent rated values for an ambient temperature of 25degree, the data values for the luminousflux are initially subject to a tolerance of +/-10%, those for the electrical connected load are initially subject to a tolerance of +/-10%, and those for the color temperature are initially subject to a tolerance of +/- 150K, No liability is assumed for typographical or printing erros the general terms and conditions of Xinghuo LED Tech Limited

Web: www.szshoplight.com

ve the track