

Q Integrated series tracklight 25-35W



Commercial lighting Expert

Your reliable Commercial Lighitng Solution from China

ELVAN

Shenzhen Xinghuo LED Tech Limited


Features:

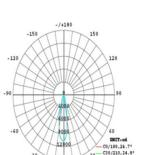
| Materials: ADC12 Die cast Aluminum | | | | | | |
|------------------------------------|--|--|--|--|--|--|
| Size: | D90xH153mm | | | | | |
| Finish: | White RAL9016 | | | | | |
| | Black RAL9005 | | | | | |
| LED brand: | Citizen COB LED | | | | | |
| LED lumen: | 130-150lm/W @CRI80 | | | | | |
| Lamp efficiency: 90-120lm/W @CRI80 | | | | | | |
| Color:&CRI: | 2700K 80+,90+,97+ | | | | | |
| | 3000k 80+,90+,97+ | | | | | |
| | 3500K 80+,90+ | | | | | |
| | 4000k 80+,90+,99+ | | | | | |
| | 5000K 80+,90+ | | | | | |
| Track adapter: | Powergear 6/4 wire 3 phase, 3/2 wire 1 phase | | | | | |
| | Global 6/4 wire 3 phase | | | | | |
| | Unipro 4 wire 3 phase | | | | | |
| Voltage: | AC200-240V, AC100-240V | | | | | |
| Power Factor: | >0.95 | | | | | |
| Dimmable: | DALI, TRIAC, 0/1-10V, ZigBee, RF, Push | | | | | |
| Wattage: | 20W(500mA), 25W(600mA), 30W(700/750mA), 35W(800mA) | | | | | |
| THD | <15% | | | | | |
| Adjustable: | Continual 350° Vertical 180° | | | | | |
| Beam angle: | 15/24/38/60° | | | | | |
| Warranty: | 3-5 years | | | | | |
| Drawing @ | size | | | | | |

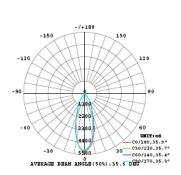


Light Distribution Beam angle: 24°


Beam angle: 15









Beam angle: 36°




Beam angle: 60°


Distance curve





AVERAGE BEAM ANGLE (50%) : 24 .7 DEG

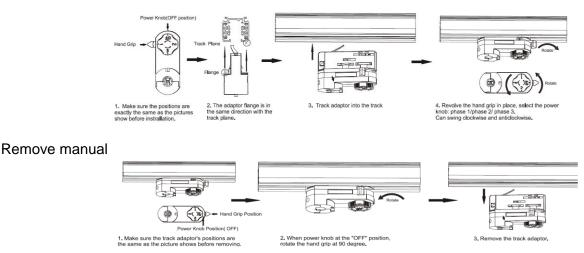




Package:

| Model | XH-TL-20W-Q | XH-TL-25W-Q | XH-TL-30W-Q | XH-TL-35W-Q | |
|-----------------|----------------|----------------|----------------|----------------|--|
| Quantity: | 12pcs | 12pcs | 12pcs | 12pcs | |
| Inner box size: | 115x115x300mm | 115x115x300mm | 115x115x300mm | 115x115x300mm | |
| Carton size: | 405*358*H325mm | 405*358*H325mm | 405*358*H325mm | 405*358*H325mm | |
| Gross Weight: | 15.5kg | 15.5kg | 15.5kg | 15.5kg | |

Installation manual



XH-TL-20W-O The technical data represent rated values for an ambient temperature of 25degree, the data values for the luminousflux are initially subject to a tolerance of +/-10%, those for the electrical connected load are initially subject to a tolerance of +/-10%, and those for the color temperature are initially subject to a tolerance of +/- 150K, No liability is assumed for typographical or printing erros the general terms and conditions of Xinghuo LED Tech Limited